




BeaverBeadsTM Molecular Diagnostics

BEAVER Biomedical Engineering Co., Ltd.

BeaverBeadsTM Silica

BeaverBeadsTM silica are specially developed for nucleic acid extraction and purification. The surface is modified with a large number of OH/COOH/NH₂ groups. It can capture nucleic acids under certain conditions and suitable for high-throughput automated extraction and purification of nucleic acids.



Feature

- 1. Excellent nucleic acid binding capacity: up to 20 μg DNA/mg beads;
- 2. Splendid operation performance: Magnetic beads disperse evenly with super paramagnetism, magnetic response time is <30s;
- 3. High stability: Complete silicon oxide coating and stable performance.
- 4. High compatibility: Suitable for high throughput automatable operation.

Application

• Nucleic Acid Extraction

• Magnetic protein separation

Cat. No.	Product Name Specification	
70304-5	BeaverBeads™ SuperMag OH-500	5 mL, 10 mg/mL, 500 nm
70304-50	BeaverBeads Superiving Off 500	50 mL, 10 mg/mL, 500 nm
70302-5		5 mL, 10 mg/mL, 1000 nm
70302-50	BeaverBeads™ Mag OH-1000	50 mL, 10 mg/mL, 1000 nm
70302-1000		4×250 mL, 10 mg/mL,1000 nm
70201-5	BeaverBeads TM Mag NH ₂ -S500	5 mL, 10 mg/mL, 500 nm
70201-50	BouverBounds Mag Ming 5500	50 mL, 10 mg/mL, 500 nm
70112-1		1 mL, 50 mg/mL, 300 nm
70112-10	BeaverBeads™ Mag COOH-SC300	10 mL, 50 mg/mL, 300 nm
70112-100		100 mL, 50 mg/mL, 300 nm
70111-1		1 mL, 50 mg/mL, 300 nm
70111-10	BeaverBeads™ Mag COOH-PC300	10 mL, 50 mg/mL, 300 nm
70111-100		100 mL, 50 mg/mL, 300 nm

BeaverBeadsTM Circulating DNA Kit

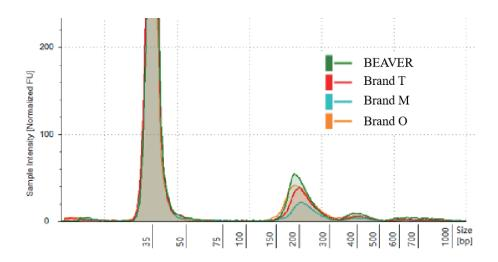
BeaverBeadsTM Circulating DNA Kit enables efficient purification of cell free DNA from human plasma, serum, or urine. Samples can be either fresh or frozen but cannot be frozen and thawed for more than once. Combining the kit with BeaverDevice Rosetta 24, the automatic extraction of circulating DNA from up to 24 samples with volume ranging from 0.2 to 5 mL in parallel can be realized. The extracted products are without proteins, nucleases and other impurities and thus can be used for subsequent practices, such as PCR amplification, sequencing and detection.

Feature

- 1. High yield: The optimized operation procedure to maximize the extraction of circulating DNA;
- 2. High purity: The optimized buffer system to remove PCR inhibitors and Protein contaminants effectively;
- 3. High throughput and automatable: automatically processing 24 samples at one time within 40 min;
- 4. Flexible sample volume: extract circulating DNA from 0.2~5 mL serum or plasma.
- 5. Flexible elution volume: 50~150 μL

Application Cases

Comparison with competing products



Apply BeaverBeadsTM Circulating DNA Kit and kits from 3 other brands to extracting cell free DNA from 2 mL plasma. The elution volume is 80 μL. Analyze the cfDNA with Agilent 4150 and the results show that BeaverBeadsTM Circulating DNA Kit recycles the cfDNA with the efficiency 10-40% better than the products from brands.

Cat. No.	Product Name	Specification
70404II-100	BeaverBeads TM Circulating DNA Kit	100 rxns

BeaverBeadsTM Saliva DNA Kit

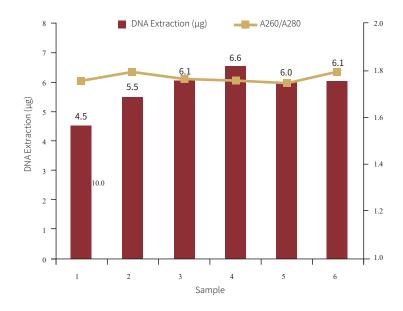
BeaverBeadsTM Saliva DNA kit is applicable for rapid and efficient extraction of genomic DNA from fresh or frozen saliva samples. The extraction process using superparamagnetic beads can be carried out without centrifugation and the reaction system can be adjusted according to the amount of samples added. This product can be extracted manually for 0.2-1.0 mL saliva samples, also be applied to high throughput operation with automatic workstation and nucleic acid extraction system. The purified saliva DNA can be used for the following experiments such as enzyme digestion, PCR amplification and detection.

Feature

- 1. Reaction system is adjustable;
- 2. Conduct sample lysis and nucleic binding synchronously, especially suitable for automation;
- 3. Remove impurities efficiently, such as protein and inorganic salt, A260/280 value > 1.7;
- 4. No toxic solvents such as phenol and chloroform.

Application Cases

Extraction Ability Test



Extract DNA from 200 μL saliva sample and then measure the amount of DNA with UV spectrophotometer. The amount of extraction reaches 4-6 μg and the A260/A280 ratio is 1.7-1.8.

Cat. No.	Product Name	Specification
70405-100	BeaverBeads TM Saliva DNA Kit	100 rxns

BeaverBeadsTM Viral DNA/RNA Kit


BeaverBeadsTM Viral DNA/RNA Kit applies magnetic beads as microcarriers for nucleic acid separation and extraction. It is suitable for the extraction of viral DNA and RNA from fresh or frozen samples of plasma, serum, urine, secretion, virus concentrate, virus preservation fluid, cell culture supernatant, or acellular body fluids. The purified samples can be directly used for PCR detection, digestion and other nucleic acid detection tests. This product can be adapted to various models of nucleic acid extraction instrument and automatic extraction workstations. One single batch is able to complete the extraction process in 10 minutes.

Application Cases

1. Viral DNA Extraction Performance


Sample	BEAVER (Ct)	Competitor (Ct)
HBV serum	24.55	25.21


Test data show that BeaverBeads[™] Viral DNA/RNA kit extracts DNA more efficiently than competitor on HBV sample extraction.



2. Viral RNA Extraction Performance

HCV	Conc. (copies/mL)	Ct
300	300	24.08
E3	1000	24.21
E4	10000	21.52
300	300	24.08
E3	1000	24.38
E4	10000	21.00
	300 E3 E4 300 E3	300 300 E3 1000 E4 10000 300 300 E3 1000





BeaverBeads™ Viral DNA/RNA kit extracts RNA as efficiently as competitor on HCV sample extraction.

Cat. NO.	Product Name	Specification
70406-32FV		32 rxns, prefilled, V bottom
70406-32FU		32 rxns, prefilled, U bottom
70406-96FV	BeaverBeads TM Viral DNA/RNA Kit	96 rxns, prefilled, V bottom
70406-96FU		96 rxns, prefilled, U bottom
70406-100		100 rxns, Bottle

BeaverBeadsTM Stool DNA/RNA Kit

BeaverBeadsTM Stool DNA Kit realizes the rapid extraction of nucleic acids of human and bacteria from stool sample with nano magnetic beads. The procedure can be scaled up or down, in order to meet the needs of experiments with different amounts of starting material. This product is both suitable for automatic and manual operation. The extracted products can be used for PCR amplification, sequencing and detection.

Feature

- Automation solution for 200 µL-10 mL samples;
- No toxic solvent: such as phenol and chloroform.
- High yield: > 2µg from 200 mg stool samples;

Application Cases

1.Recovery rate

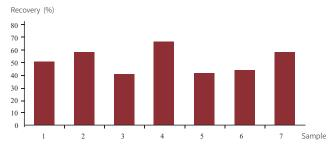


Fig 1. Recovery rate of DNA fragments from different samples

Add exogenous DNA fragment to stool samples, then use BeaverBeads[™] Stool DNA/RNA Kit to recover nucleic acid fragment and quantify it with qPCR.(see Fig 1.). The results showed that the average recovery rate of the target fragment with BEAVER products was about 60% in different samples.

2.Extraction Rate

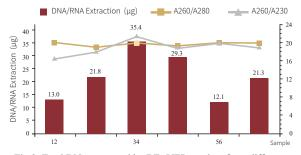


Fig 2. Total DNA extracted by BEAVER product from different stool samples

Using BeaverBeadsTM Stool DNA/RNA Kit to extract DNA from 200 mg human stool sample and use Qubit equipment to test DNA content (see Fig 2.). The result showed DNA yield reaches 12-35 μ g and A260/A280 > 1.8, A260/A230 is about 2.0. The DNA extracted is of good purity.

3. Average Comparison




Fig 3. Average sample extraction from different brands

Using BeaverBeads[™] Stool DNA/RNA extraction kits of different brands to extract the same 200 mg sample, average extracted amounts are showed in Fig 3. BeaverBeads[™] Stool DNA/RNA extraction kit performance is superior to others'. BeaverBeads[™] Stool DNA/RNA Extraction Kit has excellent extraction efficiency.

Cat. NO.	Product Name	Specification	
70411-100	BeaverBeads™ Stool DNA/RNA Kit	100 ryns	

BeaverBeadsTM Blood DNA Kit

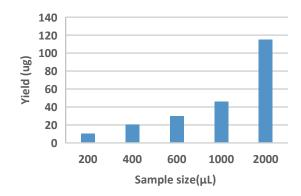
BeaverBeadsTM Blood DNA Kit utilizes magnetic beads technology to extract genome from serum, plasma and blood samples treated with different anticoagulants efficiently. The product is easily automated and all the procedures can be completed in the instrument. In addition, the operation with this kit is fairly safe since the kit does not contain poisonous reagents like phenol and chloroform. The high-quality purified DNA can be used directly for downstream applications, including PCR amplification, sequencing and detection.

Feature

- High yield: > 4μg from 200 μL samples;
- Flexible sample size: suitable for extraction from 200~2000 µL blood
- High purity: A260/280 1.7-1.9, A260/230 1.8-2.0;
- Simple operation: one-step lysis and binding, no manual operation;
- Safety: without poisonous reagents, such as phenol and chloroform.

Application Cases

Flexible sample size: suitable for extraction from 200~2000 µL blood

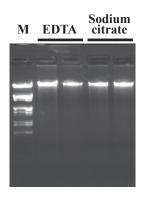


- \bullet Extract the blood samples with different sizes (200~2000 μ L) with BEAVER kits separately.
- Results show that BEAVER kits are suitable for extraction from 200-2000 μ L samples and ~10 μ g DNA can be extracted from every 200 μ L blood.
- The total amount of nucleic acid extracted increases proportionally with the increase of sample size.

Suitable for extraction from blood samples treated with different anticoagulants

	ng/μL	Yield (μg)	260/280	260/230
EDTA treated	108.72	10.87	1.80	2.13
EDIA treated	112.72	11.27	1.79	2.09
Sodium Citrate treated	106.56	10.66	1.80	2.10
Sodium Citrate treated	106.95	10.70	1.79	2.07

Extract blood samples treated with different anticoagulant (200 μ L) with BeaverBeadsTM Blood DNA Kits.The performance does not differ significantly.



Cat. No.	Product Name	Specification
70423-100	BeaverBead ^{sTM} Blood DNA Kit	100 ryps

BeaverBeadsTM Blood RNA Kit

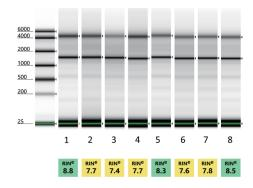
BeaverBeadsTM Blood RNA Extraction Kit is used to rapidly and efficiently extract total RNA from anticoagulant whole blood samples. This product can be manually used for a small amount of samples, but also suitable for high-throughput automated workstations. Extracted RNA can be used for RT-PCR, Northern Blot, Dot Blot, in vitro translation and other follow-up experiments.

Feature

- 1. Simple operation: no erythrocyte lysis or heating steps;
- 2. High compatibility: suitable for blood samples treated with different anticoagulants
- 3. Automation: one-step lysis and binding, no manual operation;
- 4. Safety: without poisonous reagents, such as phenol and chloroform.

Application Cases

Samples 1, 2, 3 and 4 were extracted by automated instrument with one-step lysis and binding method; Samples 5, 6, 7 and 8 were extracted by manual operation.



The blood RNA extracted with automated operation using one-step lysis and binding method and manual operation show approximate concentration. The RNA integrity and purity are satisfactory. RIN values are mostly over 7.5.

Cat. No.	Product Name	Specification
70405-100	BeaverBeads TM Blood RNA Kit	100 rxns

BeaverBeadsTM DNA Select Isolation Kit

BeaverBeadsTM DNA Select Isolation kit applies superparamagnetic beads and provides an easily automated way to select nucleic acid fragment efficiently. This method avoids the use of centrifugation and filtration. The recovered nucleic acid fragment is of high quality without salt residues. Thus, the DNA after selection can be used for Next Generation Sequencing. This product is suitable for manual operation and high-throughput automated pipetting workstations.

Feature

- 1. High purity: the recovered nucleic acid fragment can be used for Next Generation Sequencing.
- 2. Accurate screening: free selection of screening range of nucleic acid fragments.
- 3. High operating performance: Magnetic beads have strong response ability so that negative impacts caused by residuals can be avoided.

Application Cases

BeaverBeadsTM DNA Select Isolation and Competitor's product share the same screening interval.




Fig. Gel electrophoresis images show the recovered DNA fragments after fragment screening

Cat. No.	Product Name	Specification
70407-5		5 mL
70407-60	BeaverBeads $^{\text{TM}}$ DNA Select Isolation Kit	60 mL
70407-450		450 mL

BeaverBeadsTM Oligo (dT)

BeaverBeadsTM Oligo (dT) applying surface covalently conjugated with Oligo (dT), can couple with Poly A at the tail of mRNA in eukaryotes. BeaverBeadsTM Oligo (dT) can efficiently separate complete and high purity mRNA from eukaryotic total RNA, animal and plant tissues or cell lysates. The isolated mRNA can be used in various molecular biological experiments: RT-PCR, solid phase cDNA library construction, RACE, Northern, etc.

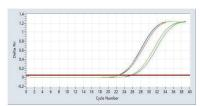
Feature

- Abundant surface active sites and high mRNA capture efficiency;
- Industrial scale production, and high batch stability.
- Uniform particle size, good suspension, and low sedimentation rate;
- Low nonspecific adsorption and high mRNA purity;
- Short magnetic response time, suitable for automatic operation;

Application Case I

Sample: Human Cell Total RNA Loading: 300ng Total RNA Magnetic Beads Usage: 20µL

Target	Magnetic Beads	Mean Ct
GAPDH mRNA —	Brand D	22.56
GAI DII IIIKNA —	BEAVER	22.62
18S rRNA —	Brand D	26.06
103 IKNA —	BEAVER	26.19

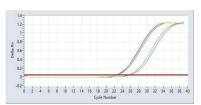


During the experiment, BeaverBeads Oligo (dT) appears suspension performance as splendid as the beads from import brand D. Purify mRNA from human cell total RNA sample, and perform quantitative detection on the sample by qPCR. The difference of Ct value on mRNA (specificity) and sRNA (non-specificity) is <0.1. Therefore, the two types of magnetic beads both show high performance.

Application Case II

Magnetic Beads Usage: 20µL Sample: Plant Total RNA Loading: 600ng Total RNA

Target	Magnetic Beads	Mean Ct
GAPDH mRNA —	Brand D	22.63
GAFDII IIIKNA	BEAVER	22.68
18S rRNA —	Brand D	26.04
105 IKNA -	BEAVER	25.91



During the experiment, BeaverBeads Oligo (dT) appears suspension performance as splendid as the beads from brand D. Purify mRNA from plant cell total RNA sample, and perform quantitative detection on the sample by qPCR. The difference of Ct value on mRNA (specificity) and sRNA (non-specificity) is < 0.15. Therefore, the two types of magnetic beads both show high performance.

Cat. No.	Product Name	Specification
70430-1		1mL,5mg/mL,2.8μm
70430-2		2mL,5mg/mL,2.8μm
70430-5	BeaverBeads™ Oligo dT	5mL,5mg/mL,2.8μm
70431-1		1mL,5mg/mL,1μm
70431-2		$2mL,5mg/mL,1\mu m$
70431-5		5mL,5mg/mL,1μm

BeaverBeadsTM Streptavidin

BeaverBeadsTM Streptavidin can bind specifically to biotinylated nucleic acid molecules, such as probes. These streptavidin-biotin complex is the strongest known noncovalent interaction and has cascade amplification effect. BeaverBeadTM Streptavidin can be produced on an industrial scale and widely used as a general solid phase media for marking and capturing.

Application Scope

Legend	Application direction	Sketch
(30000f	Nucleic acid capture and purification	BeaverBeads TM Streptavidin can specifically combine biological nucleic acid probe in the hybridization experiments that widely used in DNA, RNA.

Note: the application directions listed above have many forms of implementation, not limited to illustrations

Product Information

PCat. No.	22306	22307	22308	22309
Bead size	5 μm	1 μm	300 nm	2.8 μm
Free biotin (pmol/mg bead)	800	1100	/	/
Biotinylated single stranded oligonucleotide(24nt) (pmol/mg bead)	≥300	≥450	≥450	≥450
Biotinylated IgG (μg/mg bead)	≥10	≥15	≥15	≥10
Bead concentration	10±1 mg/mL			
Preservative solution	1×PBS, 0.1% (w/v) BSA, 0.1% (v/v) proclin-300			
Preservation condition	2~8°C			
Quality guarantee period	24 months			

Cat. No.	Product name	Specification	
22306-1	$BeaverBeads^{TM}$ $Streptavidin$	$5~\mu m,~1~mL,~10~mg/mL$	
22306-10		5 μm, 10 mL, 10 mg/mL	
22306-100		$5~\mu m,~100~mL,~10~mg/mL$	
22307-1		1 μm, 1 mL, 10 mg/mL	
22307-10		$1~\mu\text{m},~10~\text{mL},~10~\text{mg/mL}$	
22307-100		$1~\mu m$, $100~mL$, $10~mg/mL$	
22308-1		300 nm, 1 mL, 10 mg/mL	
22308-10		300 nm, 10 mL, 10 mg/mL	
22308-100		$300~\mathrm{nm},~100~\mathrm{mL},~10~\mathrm{mg/mL}$	
22309-1		2.8 μm, 1 mL, 10 mg/mL	
22309-10		$2.8~\mu m,~10~mL,~10~mg/mL$	
22309-100		$2.8~\mu m$, $100~mL$, $10~mg/mL$	

BEAVER was founded in 2011, located at Suzhou, China, with an area of more than 12,000 m². BEAVER focuses on magnetic beads technology and industrialized production, serving in vitro diagnosis, biopharmaceuticals, animal disease detection, environmental testing, food and drug safety testing, biological scientific research and other fields.

BEAVER provides commercial magnetic beads, including preactivated magnetic beads, Immunolabeling and capture magnetic beads, nucleic acid extraction magnetic beads and kits, mycotoxin purification kits and other products, as well as auxiliary automation equipment and supporting biological consumables.



BEAVER Biomedical Engineering Co., Ltd.

Address: NE36 Nanopolis Suzhou, Suzhou Industrial Park, China

TEL: +86 - 512 - 85187639

FAX: +86 - 512 - 85187635

E-mail: beaver@beaverbio.com

Web: en.beaverbio.com



Limited Use of Trademark Liceuse
Beaver Blomedical Engineering Co., Ltd. disclaims all intellectual property rights owned or co-owned by the developer and all the contents and services developed or cooperated with other units and is protected by intellectual property laws such as trademark, patent and copyright. The rights of the purchaser of this product are limited to the use of the purchaser quantity of the product for internal research and the right is not transferable and is not available for any commercial application and the purchaser is not entitled to re-self the product or any part thereof The Such as for commercial use (including but not limited to sales of the agent), must be approved by Beaver Biomedical Engineering Co., Ltd., and when used to indicate the source and intellectual property rights, copyright, etc. Beaver Biomedical Engineering Cimited Company all the mark. This product is produced by Beaver Biomedical Engineering Co., Ltd.

For more information

Address: 1 Huayun Rd., Bldg. B4, Suzhou Industrial Park. China

Copyright Notice

© 2021 BEAVER Biomedical Engineering Co., Ltd. All rights reserved. Any of the contents of this User's Guide, regardless of trademark, design text, images and any other information without special instructions, are copyrighted by Beaver Biomedical Engineering Co., Ltd. The Company reserves the right to take legal action and to hold its duties in violation of the relevant laws and regulations of the State and does not respect the statement, without the consent and unauthorized use of the contents of this User Manual.

For support

Please visit: www.beaverbio.com/support or E-mail: service@beaverbio.com